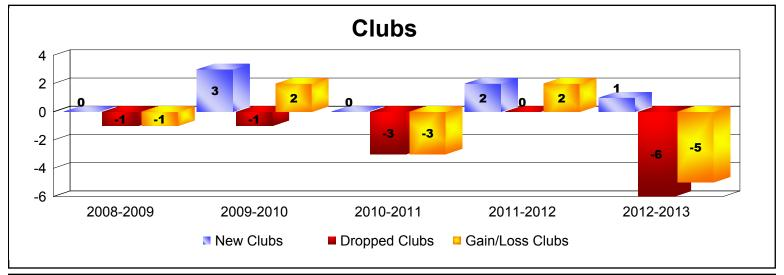
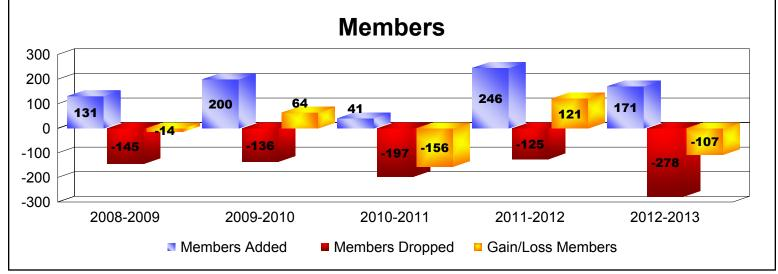
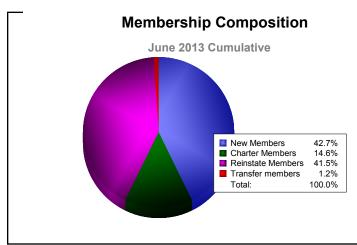
District R 2

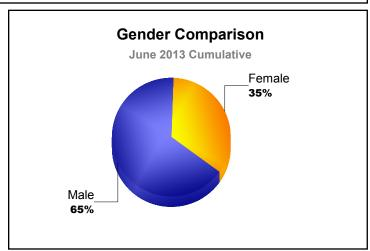
As of June 2013 Cumulative

Year	New Clubs	Dropped Clubs	Gain/ Loss Clubs	New Members	Charter Members	Reinstate Members	Transfer Members	Total Member Added	Total Members Dropped	Gain/ Loss Members
2008-2009	0	-1	-1	115	0	15	1	131	-145	-14
2009-2010	3	-1	2	109	88	3	0	200	-136	64
2010-2011	0	-3	-3	37	0	3	1	41	-197	-156
2011-2012	2	0	2	108	41	97	0	246	-125	121
2012-2013	1	-6	-5	73	25	71	2	171	-278	-107
Average	1	-2	-1	88	31	38	1	158	-176	-18









MBR0065 Page 1 of 1 9/12/2013 11:22:00AM